

# May 2019

#### Macro Overview

Tranquility that fell upon markets as volatility receded in April was interrupted by a return of uncertainty surrounding trade negotiations between China and the United States.

Incomplete trade discussions with China are still a threat to global markets as an agreement regarding tariffs and intellectual property rights has yet to be finalized. U.S. government revenues from tariffs already in place on Chinese imports stand at about \$5 billion per month. (Source: U.S. Treasury)

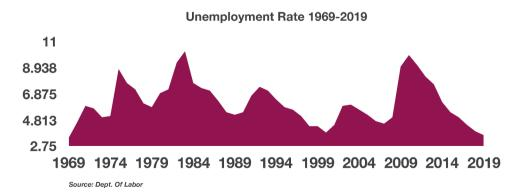
Equity markets reached higher levels in April as trade fears ebbed and rising rate expectations remained modest. The Federal Reserve signaled that it would be patient in raising rates further, which instilled a calm over financial markets. Markets have become increasingly data sensitive trying to decipher what reaction the Fed may have following the release of economic data.

Data released by the Bureau of Economic Analysis (BEA) showed a slowdown in consumption since the beginning of the year, attributable to the government shutdown, poor weather, and market volatility in December.

Oil prices reacted when the U.S. eliminated a waiver for countries buying oil from Iran, which had sanctions imposed this past year. Domestic crude oil, priced as West Texas Intermediate (WTI) surpassed \$66 per barrel in April, among the highest levels in 8 months.

Market analysts and economists attribute low inflation and a low probability of recession as the reasons behind persistent slow economic growth. This dynamic is known as secular stagnation, a condition of negligible or no economic growth in a market-based economy.

During a hearing before the House Committee on Oversight & Government Reform, the Postmaster General said that the USPS is considering reducing mail delivery to 5 days per week. A decline in first class mail volume has created a financial burden for the USPS, which ended fiscal 2018 with a \$3.9 billion loss. (Source: USPS)



The unemployment rate fell to a 50-year low of 3.6% in April, the lowest since 1969. Even with such low unemployment, wage growth is still weak with some blaming a shrinking pool of qualified workers and an older aged work force demanding less pay increases than their younger counterparts. (Source: Federal Reserve Bank of St. Louis, Dept. of Commerce, USPS, Labor Dept) (Sidebar source: Bloomberg)

# Market Update

(all values as of 04.30.2019)

### Stock Indices:

Dow Jones	26,592	
S&P 500	2,945	
Nasdaq	8,095	

## Bond Sector Yields:

2 Yr Treasury	2.27%
10 Yr Treasury	2.51%
10 Yr Municipal	1.88%
High Yield	6.08%

#### YTD Market Returns:

Dow Jones	14.00%
S&P 500	17.51%
Nasdaq	22.01%
MSCI-EAFE	11.72%
MSCI-Europe	13.35%
MSCI-Pacific	8.98%
MSCI-Emg Mkt	11.75%
US Agg Bond	2.97%
US Corp Bond	5.71%
US Gov't Bond	3.31%

# Commodity Prices:

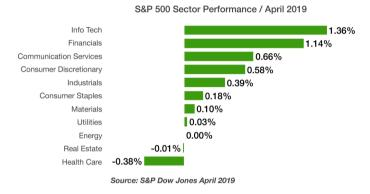
Gold	1,284
Silver	14.97
Oil (WTI)	63.54
Currencies:	
Dollar / Euro	1.11
Dollar / Pound	1.29
Yen / Dollar	111.70
Dollar / Canadian	0.74



## Technology & Financials Lead In April – Equity Update

Domestic and foreign equity indices rose in April as rates stabilized and earnings for most companies were as expected or better. Some analysts were perplexed as the leading sectors in April were information technologies and financials, contributing over half of the S&P 500 Index 4.05% return for April. Earnings and optimism surrounding the trade discussions helped elevate shares across all sectors.

Optimistically, even though equity analysts are expecting a slowdown in corporate earnings, they are not seeing a slowdown in revenue growth. This is interpreted as underlying economic growth, which may eventually fuel an increase in earnings. (Sources: Bloomberg, Reuters)



The S&P 500 Index at the end of April was trading at roughly 17 times forward earnings, where it was at the peak in September 2018. A rapid rise in equity and fixed income prices since the steep drop in the fall of 2018 was unexpected by many.

#### Rates Remain Stable - Fixed Income

#### Update

Rates stabilized in April as government and corporate sectors saw a gradual increase in yields. Analysts and economists view a slight increase in rates following a sharp decrease in yields, as a form of stabilization in the fixed income markets. The Fed consoled markets with a hold-and-wait stance as it announced no change in short-term rates. Deflation and stagnate growth remains an issue validated by rates at near zero or below in Japan and Germany, two primary global economic barometers. Such an environment continues to make U.S. government bond yields attractive relative to other developed nations' debt.

The rate for a conforming 30-year mortgage fell to 4.14% in April, down from 4.55% in April of 2018, which may bode well for the housing market heading into the summer selling season. (Source: Bloomberg) The difference in rates from a year ago is equal to a mortgage payment reduction of roughly \$75 per month on a \$307,700, 30-year mortgage, which is the average sales price for a home nationwide as of this past month. (Sources: U.S. Treasury, Federal Reserve)

#### 45% of Americans Pay No Federal Income Tax – Fiscal Policy

An estimated 76.4 million Americans, identified as households, paid no federal income tax for tax 2018. The non-partisan, non-profit tax group known as The Tax Policy Center released income tax data it analyzed for 2018 and found that nearly half, about 44.4% of American households, paid no federal income tax last year. The Tax Policy Center estimates that the number of Americans that did not pay income tax for tax year 2018 increased from 72.6 million in 2016, before the Tax Cuts & Jobs Act became effective.

According to the data, the top 0.1% of taxpayers pay the equivalent of 39.2% of all taxes while the bottom 20% pay no taxes and receive tax refunds in the form of refundable tax credits. The ultra wealthy, also know as the top 1% of taxpayers, with annual incomes of about \$2 million, pay about 40% of all of the federal income taxes in the U.S. (Source: Tax Policy Center/Washington D.C.)



#### How To Check On Your Refund Status - Tax Planning

According to the IRS, as of April 19th, the agency had issued over 95 million tax refunds worth more than \$260 billion. The average refund so far through mid-April is \$2,725, slightly less than the average refund from last year.

The majority of taxpayers getting a refund are doing so through direct deposit, which accounts for almost 88% of refunds so far this year. The IRS had received 137 million tax returns by mid-April, of which more than 126 million were filed electronically. The IRS also noted that more taxpayers are visiting its website, IRS.gov, in order to get tax help and information.

The IRS site allows taxpayers to check the status of a refund, access transcripts of their tax returns, request electronic filing of Personal Identification Numbers, find answers to tax law questions, and check the status of amended returns. Usage of the tool to check the status of a refund "Where's My Refund?" was the most

# 2019 Tax Filing Season Statistics (as of 4/19/2019)

Total Returns Received	137,233,000
Total Refunds	95,737,000
Average Refund	\$2,725
Direct Deposit Refunds	83,249,000
Source: IRS	

visited U.S. government website at the end of March.

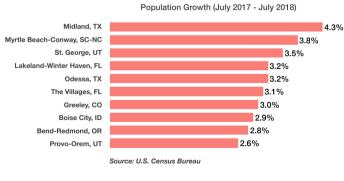
(Source: IRS, www.irs.gov/Refunds, www.analytics.usa.gov/)

#### **Oil & Retirees Drive Population Growth - Demographics**

Recently released Census data revealed that the fastest growing cities in terms of population growth have been driven by the oil industry and retirees. The Census report documented population growth from July 2017 to July 2018, identifying ten of the fastest growing cities nationwide. Half of the fastest growing cities are being driven by retirees migrating in and the other half attributable to new oil industry jobs.

Midland and Odessa Texas were among the fastest growing cities, with numerous oil industry jobs attracting people from all over the country. Midland saw a 4.2% population gain for the annual period ending July 2018, as the region's rich petroleum and natural gas deposits boosted the economy and drew workers in seeking new jobs.

Retirement communities including Myrtle Beach, St. George and The Villages, all saw an influx of retirees. These communities have become attractive for seniors providing essential services and amenities all within



a single location.

Various factors have historically affected population growth throughout the United States including demographics, local industry and the economy. An aging baby boom generation along with job development in the oil sector has been the primary driver of growth for the nation's fastest growing cities. (Source: U.S. Census Bureau)

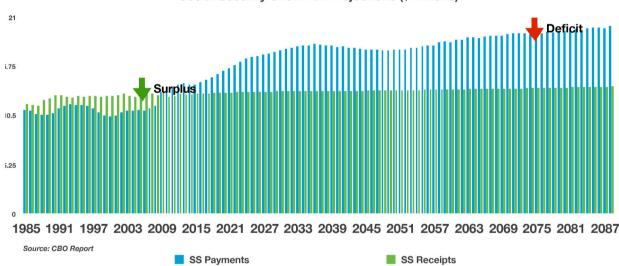


# Social Security Falls Short On Projections - Retirement Planning

Social Security costs will exceed its income in 2020 for the first time since 1982, forcing the program to dip into it's trust fund, which is currently just under \$3 trillion. Social Security is funded by two trust funds, one for retiree benefits and another for disability benefits. Disability applications have actually been declining since 2010, with a decreasing number of workers receiving disability benefits since 2014.

The latest annual report issued by the trustees of Social Security and Medicare revealed that by 2034, the program's trust fund will be depleted. Depletion means that Social Security recipients will no longer be receiving full scheduled benefits. Recipients would receive about three-quarters of their scheduled benefits after 2034. Congress can eventually act to fortify the program's finances, but it may be years before it actually takes effect and funds.

Social Security's largest costs are attributable to Medicare, which represents over 76% of Social Security benefits. The report also mentioned that Medicare's hospital insurance fund would be depleted in 2026. The trustees noted that the aging population of the country has placed additional pressure on both the Social Security and Medicare programs. A decade ago, roughly 12% of Americans were age 65 or older, today 16% of Americans have already surpassed 65, the eligibility age for Medicare.



Social Security Short Fall Projections (\$Trillions)

The Social Security Administration considers various factors in projecting its estimates, including fertility, immigration, wages, health, and economic growth. A recent drop in U.S. birthrates along with stagnant wages has placed additional burden on the viability of future benefit payments.

Sources: https://www.ssa.gov/oact/TR/2019/index.html

\*Market Returns: Index data sources; MSCI, DJ-UBSCI, WTI, IDC, S&P. Tradition Advisers is the private wealth management group of Tradition Asset Management. Tradition Asset Management LLC is the successor of Tradition Capital Management LLC and is a wholly owned subsidiary of Luxon Financial LLC. Tradition Asset Management is the trade name used by Tradition Asset Management LLC and is an SEC (Securities and Exchange Commission) Registered Investment Adviser under the Federal Investment Advisers Act and provides portfolio management and related services for a fee. The information provided is believed to be reliable, but its accuracy or completeness is not warranted. This material is not intended as an offer or solicitation for the purchase or sale of any stock, bond, mutual fund, or any other financial instrument. The views and strategies discussed herein may not be appropriate and/or suitable for all investors. This material is meant solely for informational purposes, and is not intended to suffice as any type of accounting, legal, tax, or estate planning advice. Any and all forecasts mentioned are for illustrative purposes only and should not be interpreted as investment recommendations.